KOHLER.

Models: 14RCA(L)

Multi-Fuel LPG/Natural Gas

NATIONALLY REGISTERE



The Kohler[®] Advantage

• High Quality Power

Kohler home generators provide advanced voltage and frequency regulation along with ultra-low levels of harmonic distortion for excellent generator power quality to protect your valuable electronics.

- Premium 5-yr/2000-hr Limited Warranty Included Kohler is known for extraordinary reliability and performance. Kohler's premium limited warranty covers parts, labor, and travel for the full warranty period.
- **Powerful Performance** Exclusive Powerboost[™] technology provides excellent starting power. The Kohler 14 kW generator can easily start and run a 5 ton air conditioner. §
- **Aluminum Enclosure**
 - Attractive aluminum enclosure allows installation as close as 18 inches from your home or small business.[†]
 - Enclosure panels can be removed without tools to allow easy access for maintenance and service.
- Enclosure Options for single-phase units
 - Kohler[®] Exclusive Colors are available. Go to KohlerGenerators.com to see the latest colors.
 - Camouflage Enclosures are available (optional). Go to KohlerGenerators.com/MossyOak to view the available patterns.

Mossy Oak is a trademark used under license from Haas Outdoors, Inc., by Kohler Co.

Standard Features

RDC2 Controller

- One digital controller manages both the generator set and transfer switch functions (with optional Model RXT).
- Electronic speed control responds quickly to varying 0 demand.
- KOHLER Energy Generator Management System for 0 remote monitoring is included with the generator.

Kohler Command PRO Engine Features ٠

• Kohler Command PRO® OHV engine with hydraulic valve lifters for reliable performance without routine valve adjustment or lengthy break-in requirements.

Designed for Easy Installation

- Sturdy aluminum base can be mounted on gravel or a concrete mounting pad.
- Fuel and electrical connections through the enclosure wall eliminate the need for stub-ups through the base.
- Customer connection terminal block located near the controller allows easy access for field wiring.
- Designed for outdoor installation only.

Certifications

- o Meets emission regulations for U.S. Environmental Protection Agency (EPA) with both natural gas and LPG. 0
- UL 2200/cUL listed.
- Accepted by the Massachusetts Board of Registration of 0 Plumbers and Gas Fitters.
- Meets 181 mph wind rating.
- Approved for stationary standby applications in locations served by a reliable utility source (on-grid).
- 18 month/1000 hour limited warranty for off-grid (non-standby) applications.

Exercise Modes

- Unloaded weekly exercise with complete system diagnostics (20 minutes).
- Unloaded full-speed exercise (20 minutes). \circ
- Loaded full-speed exercise (20 minutes; Model RXT ATS 0 required).
- Model 14RCAL includes a model RXT automatic transfer switch. See last page for more details.

Generator Ratings

					Standby Ratings			Non-Standby Ratings				Line Circuit Breaker		
					Natural	Gas	LP	G	Natural	Gas	LPG	i		
Model	Alt	Voltage	Ph	Hz	kW/kVA	Amps	kW/kVA	Amps	kW/kVA	Amps	kW/kVA	Amps	Amps	Poles
14RCA 14RCAL	2F5	120/240	1	60	12/12	50	14/14	59	12/12	50	14/14	59	70	2
		120/208	3	60	12/15	42	13/16	45	12/15	42	13/16	45	50	3
14RCA	2G5	120/240	3	60	12/15	37	13/16	39	12/15	37	13/16	39	50	3
		277/480	3	60	12/15	19	13/16	20	12/15	19	13/16	20	25	3

Note: The line circuit breaker is automatically selected based on the generator set model and voltage configuration.

RATINGS: Standby ratings apply to installations served by a reliable utility source. All single-phase units are rated at 1.0 power factor. The standby rating is applicable to variable loads with an average load factor of 80% for the duration of the power outage. No overload capacity is specified at this rating. Ratings are in accordance with ISO-3046/1, BS5514, AS2789, and DIN 6271. GENERAL GUIDELINES FOR DERATING: ALTITUDE: Derate 4% per 305 m (1000 ft.) elevation above 153 m (500 ft.). TEMPERATURE: Derate 2% per 5.5°C (10°F) temperature increase above 16°C (60°F). Availability is subject to change without notice. The generator set manufacturer reserves the right to change the design or specifications without notice and without any obligation or liability whatsoever. Contact your local Kohler Co. generator dealer for availability.

Check the appliance manufacturer's specifications for actual power requirements. Consult a Kohler® Power Systems professional to calculate your exact residential power system § requirement +

Meets NFPA guidelines for 18 inch clearance to combustible materials. Check state and local codes for minimum distance required from a structure.

G4-270 (14RCA) 10/24h

Alternator Specifications

Specifications	Alternator			
Manufacturer	Kohler			
Туре	2-Pole, Rotating Field			
Leads, quantity				
2F5	4			
2G5		12		
Voltage regulator		Digital		
Insulation:	NEMA MG1-1.66			
Material	Class H			
Temperature rise	130°C Standby			
Bearing: quantity, type	1, Sealed			
Coupling	Direct			
Amortisseur windings	Full			
Voltage regulation, no-lo	bad to full-load			
RMS	±1.0%			
One-step load acceptan	100% of Rating			
Peak motor starting kVA	(35% dip for voltages below			
240 V, 1 ph	33 (60 Hz)			
240 or 480 V, 3 ph	2G5 (12 lead)	54 (60 Hz)		

Alternator Features

- · Compliance with NEMA, IEEE, and ANSI standards for temperature rise.
- · Self-ventilated and dripproof construction.
- Windings are vacuum-impregnated with epoxy varnish for • dependability and long life.
- Superior voltage waveform and minimum harmonic distortion from skewed alternator construction.
- Digital voltage regulator with ±1.0% no-load to full-load ٠ RMS regulation.
- Rotating-field alternator with static exciter for excellent load response.
- Total harmonic distortion (THD) from no load to full load • with a linear load is less than 5%.

Application Data

Exhaust

Lingine	LANduSt		
Engine Specifications	Exhaust System		
Manufacturer Engine: model, type	Kohler CH740 4-Cycle	Exhaust temperature exiting the enclosure at rated kW, dry, °C (°F)	
Cylinder arrangement Displacement, cm ³ (cu. in.)	V-2 725 (44)	Lubrication	
Bore and stroke, mm (in.)	83 x 67 (3.27 x 2.64)	Lubricating System	
Compression ratio Bore and stroke, mm (in.) Main bearings: quantity, type	9:1 83 x 67 (3.27 x 2.64) 2, PTO Side-Load Sleeve Bearings	Type Oil capacity (with filter), L (qt.) Oil filter: quantity, type § Oil cooler	
Rated RPM Max. engine power at rated rpm, kW (HP) LPG, 60 Hz	3600 17.6 (23.6)	§ Kohler recommends the use of Ko Fuel Requirements	
Natural gas, 60 Hz Cylinder head material	15.3 (20.5) Aluminum	Fuel System	
Valve material Piston type and material Crankshaft material Governor: type	Steel/Stellite [®] Aluminum Alloy Heat Treated, Ductile Iron Electronic	Fuel types Fuel supply inlet Fuel supply pressure, kPa (in. H₂O) Natural gas LP	
Frequency regulation, no load to full load	Isochronous	Fuel Composition Limits *	
Frequency regulation, steady state Air cleaner type	±0.5% Dry	Methane, % by volume (minimum)	

Engine Electrical

Engine Electrical System	
Ignition system	Electronic,
	Capacitive Discharge
Starter motor rated voltage (DC)	12
Battery (purchased separately):	
Ground	Negative
Volts (DC)	12
Battery quantity	1
Recommended cold cranking amps:	
(CCA) rating for -18°C (0°F)	500
Group size	51

Oil capacity (with filter), L (qt.)	1.8 (1.9)
Oil filter: quantity, type §	1, Cartridge
Oil cooler	Integral
§ Kohler recommends the use of Kohle	r Genuine oil and filters.

260 (500)

Full Pressure

nents

T doi noqui omonio				
Fuel System				
Fuel types	Natural Gas or LPG			
Fuel supply inlet	1/2 NPT			
Fuel supply pressure, kPa (in. H ₂ O):				
Natural gas	1.2-2.7 (5-11)			
LP	1.7-2	.7 (7-11)		
Fuel Composition Limits *	Nat. Gas	LPG		
Methane, % by volume (minimum)	90 min.	_		
Ethane, % by volume (maximum)	4.0 max.	_		
Propane, % by volume	1.0 max.	85 min.		
Propene, % by volume (maximum)	0.1 max.	5.0 max.		
C ₄ and higher, % by volume	0.3 max.	2.5 max.		
Sulfur, ppm mass (maximum)	25 max.			
Lower heating value,				
MJ/m ³ (Btu/ft ³), (minimum)	33.2 (890)	84.2 (2260)		

* Contact your local dealer for suitability and rating derates based on fuel compositions outside these limits.

Engine

Fuel Pipe Size

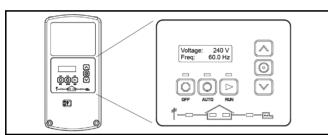
Minimum Gas Pipe Size Recommendation, in. NPT						
•	.ength, (ft.)	Natural Gas 193,000 Btu/hr.	LPG 203,000 Btu/hr.			
8	(25)	3/4	3/4			
15	(50)	1	3/4			
30	(100)	1	1			
46	(150)	1 1/4	1			
61	(200)	1 1/4	1			

Generator Set Sound Data

Model 14RCA sound levels are 63 dB(A) during weekly engine exercise and 69 dB(A) during full-speed generator diagnostics and normal operation.*

All sound levels are measured at a distance of 23 ft. (7 m) from the generator set.

* Lowest of 8 points measured around the generator. Sound levels at other points around generator may vary depending on installation parameters.



The RDC2 controller provides integrated control for the generator set, Kohler[®] Model RXT transfer switch, programmable interface module (PIM), and load shed kit.

- Membrane keypad:
 - o OFF, AUTO, and RUN pushbuttons
 - Select and arrow buttons for access to system configuration and adjustment menus
- · LED indicators for OFF, AUTO, and RUN modes
- LED indicators for utility power and generator set source availability and ATS position (Model RXT transfer switch required)
- LCD display:
 - Two lines x 16 characters per line
 - Backlit display with adjustable contrast for excellent visibility in all lighting conditions
- Scrolling system status display:
 - o Generator set status
 - Voltage and frequency
 - Engine temperature
 - o Oil pressure
 - o Battery voltage
 - o Engine runtime hours
- Date and time displays
- Smart engine cooldown senses engine temperature
- Digital isochronous governor maintains steady-state speed at all loads
- Digital voltage regulation: ±1.0% RMS no-load to full-load
- · Automatic start with programmed cranking cycle
- Built-in 2.5 amp battery charger
- Programmable exerciser can be set to start automatically on any future day and time

Fuel Consumption, m ³ /hr. (cfh) @ 60Hz							
% Load	L	.PG					
100	5.4	(193)	2.3	(81)			
75	4.7	(163)	2.1	(75)			
50	3.5	(124)	1.8	(60)			
25	2.6	(93)	1.2	(45)			
Exercise	1.7	(60)	0.8	(30)			

Nominal fuel rating: Natural gas: 37 MJ/m³ (1000 Btu/ft.³) LPG: 93 MJ/m³ (2500 Btu/ft.³)

LPG conversion factors: 8.58 ft.³ = 1 lb. $0.535 \text{ m}^3 = 1 \text{ kg}$ $36.39 \text{ ft.}^3 = 1 \text{ gal.}$

RDC2 Controller Features

- Exercise modes:
 - Unloaded weekly 20-minute exercise with complete system diagnostics
 - Unloaded 20-minute full-speed exercise
 - Loaded 20-minute full-speed exercise (Model RXT ATS required)
- · Weekly, bi-weekly, or new monthly exercise intervals
- Front-access mini USB connector for SiteTech[™] or USB Utility connection
- Integral Ethernet connector for KOHLER Energy Management
- Remote two-wire start/stop capability for optional connection of a Model RDT transfer switch
- Diagnostic messages: Displays diagnostic messages for the engine, generator, Model RXT transfer switch, programmable interface module (PIM), and load management device.
- Maintenance reminders
- System settings:
 - o System voltage, frequency, and phase
- Voltage adjustment
- Measurement system, English or metric
- ATS status (Model RXT ATS required):
 - Source availability
 - o ATS position (normal/utility or emergency/generator)
 - Source voltage and frequency
- ATS control (Model RXT ATS required):
 - Source voltage and frequency settings
 - Engine start time delay
 - o Transfer time delays
 - Voltage calibration
- Fixed pickup and dropout settings
- Programmable Interface Module (PIM) status displays:
- Input status (active/inactive)
 - Output status (active/inactive)
 - Load control menus:
 - $\circ~$ Load status
 - Test function



Discovery Energy, LLC 200 Twin Oaks Road, Kohler, WI 53044 USA For the nearest sales and service outlet in the US and Canada, phone 1-800-544-2444 KOHLEREnergy.com

Generator Set Standard Features

- · Aluminum sound enclosure (cashmere color standard)
- Battery cables
- Critical silencer
- EPA certified fuel system
- Field-connection terminal block
- · Fuel solenoid valve and secondary regulator
- Line circuit breaker
- Multi-fuel system, LPG/natural gas, field-convertible
- Oil drain extension with shutoff valve
- Oil pressure sensor
- KOHLER Energy Generator Management System
- Premium 5-year/2000 hour limited standby warranty. Covers parts, labor, and travel for the entire warranty period
- 18-month/1000 hour limited warranty for non-standby (off-grid) applications
- RDC2 generator set/ATS controller
- Rodent-resistant construction
- Sound-deadening, flame-retardant foam per UL 94, class HF-1

Available Options

Concrete Mounting Pads

- Concrete mounting pad, 3 in. thick
- Concrete mounting pad, 4 in. thick (recommended for storm-prone areas)

Electrical Accessories

- Battery
- □ Battery heater, 120 VAC *
- □ Carburetor heater, 120 VAC +
- □ Cold weather package, 120 VAC †‡
 - Includes oil and breather tube heaters, fuel regulator heater, alternator brush cover, and pressure sensor cover
- Emergency stop kit
- PowerSync[®] Automatic Paralleling Module (APM) (single phase only; parallel two 14kW residential generator sets with the RDC2 controller)
- Programmable interface module (PIM) (provides 2 digital inputs and 6 relay outputs)
- * Battery heater is recommended below -17°C (0°F).
- † Do not use a carburetor heater with a cold weather kit.
- ‡ Cold weather kit is recommended below 0°C (32°F).

Enclosure Options (single-phase only)

- Kohler[®] Exclusive Colors Go to homeenergy.kohlerenergy.com/to see the latest colors.
 Mossy Oak[®] camouflage enclosures
- Mossy Oak[®] camouflage enclosures Go to homeenergy.kohlerenergy.com/en/mossy-oakhome-generators to see available patterns. Mossy Oak is a trademark used under license from Haas Outdoors, Inc., by Kohler Co.

Fuel System Accessories

□ Flexible fuel line (included on QS models)

Literature

- General maintenance literature kit
- Overhaul literature kit
- Production literature kit

Maintenance

 Maintenance kit (includes air filter, oil, oil filter, and spark plugs)

Automatic Transfer Switches and Accessories

- Model RDT ATS
- Model RXT ATS
- Model RXT ATS with combined interface/load management board
- Load shed kit for RXT or RDT
- Power relay modules (use up to 4 relay modules for each load management device)
- Other Kohler[®] ATS
 - 14RCAL Model Packages
- □ 14RCAL with 100 amp RXT ATS with 16-space load center and NEMA 1 steel enclosure for indoor installation
- 14RCAL with 200 amp service entrance-rated RXT ATS with combined interface/load management board and corrosion-resistant NEMA 3R aluminum enclosure

Warranty

Shipping Weight: 14RCA Generator Set:

- 7-Year Limited Warranty
- 10-Year Limited Warranty

Warranties cover parts, labor, and travel for the entire warranty period.

Generator Set Dimensions and Weights

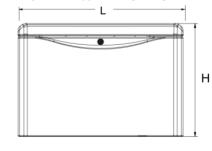
Generator Set Size, L x W x H:

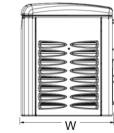
14RCAL with 100 A RXT ATS w/LC:

14RCAL with 200 A RXT SE ATS:

1193 x 660 x 820 mm (47 x 26.0 x 32.3 in.)

200 kg (440 lbs.) 227 kg (500 lbs.) 222 kg (490 lbs.)





NOTE: This drawing is provided for reference only and should not be used for planning installation. Contact your local dealer for more detailed information.

DISTRIBUTED BY:

© 2024 Discovery Energy, LLC - All rights reserved.